# **Technical Data Sheet**

# **Purified Mouse Anti-MEK2**

**Product Information** 

Material Number: 610235

Alternate Name: MAP Kinase Kinase 2; ERK Kinase

 Size:
 50 μg

 Concentration:
 250 μg/ml

 Clone:
 96/MEK2

Immunogen: Rat MEK2 aa. 1-110

Isotype:Mouse IgG2aReactivity:QC Testing: Mouse

Tested in Development: Chicken, Dog, Frog, Human, Rat

Target MW: 46 kI


Storage Buffer: Aqueous buffered solution containing BSA, glycerol, and ≤0.09% sodium

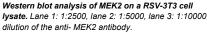
azide.

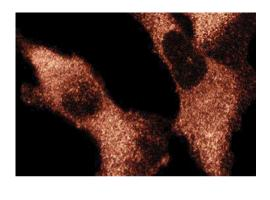
### Description

MEK2 (MAP Kinase Kinase 2 or ERK Kinase), a 46 kDa protein kinase, phosphorylates MAP kinases (ERKs) at tyrosine and threonine residues. This phosphorylation results in activation of the MAP kinases. MEK2 is seven amino acids larger and shares 81% identity with MEK1. In cultured cells, MEK2 is activated by serum. In vitro, v-Raf phosphorylates and activates MEK2. It is thought that all of these activated protein kinases are downstream of the Ras signal transduction pathway and represent an integral part of the Ras mitogenic signal.

This antibody is routinely tested by western blot analysis. Other applications were tested at BD Biosciences Pharmingen during antibody development only or reported in the literature.







Immunofluorescence staining of human fibroblasts.

## **Preparation and Storage**

The monoclonal antibody was purified from tissue culture supernatant or ascites by affinity chromatography. Store undiluted at -20° C.

## **BD** Biosciences

bdbiosciences.com

 United States
 Canada
 Europe
 Japan
 Asia Pacific
 Latin America/Caribbear

 877.232.8995
 888.259.0187
 32.53.720.550
 0120.8555.90
 65.6861.0633
 55.11.5185.9995

For country-specific contact information, visit bdbiosciences.com/how\_to\_order/
Conditions: The information disclosed herein is not to be construed as a recommendation to use the above product in violation of any patents. BD Biosciences will not be held responsible for patent infringement or other violations that may occur with the use of our products. Purchase does not include or carry any right to resell or transfer this product either as a stand-alone product or as a component of another product. Any use of this product other than the permitted use without the express written authorization of Becton Dickinson and Company is strictly prohibited.
For Research Use Only. Not for use in diagnostic or therapeutic procedures. Not for resale.
BD, BD Logo and all other trademarks are the property of Becton, Dickinson and Company. ©2006 BD



## **Application Notes**

### Application

Western blot	Routinely Tested
Immunofluorescence	Tested During Development
Immunoprecipitation	Tested During Development
Immunohistochemistry-formalin (antigen retrieval required)	Not Recommended

## **Suggested Companion Products**

Catalog Number	Name	Size	Clone
554002	HRP Goat Anti-Mouse Igs	1.0 ml	(none)
554001	FITC Goat Anti-Mouse Igs	0.5 mg	Polyclonal

### **Product Notices**

- 1. Since applications vary, each investigator should titrate the reagent to obtain optimal results.
- Please refer to www.bdbiosciences.com/pharmingen/protocols for technical protocols.
- Caution: Sodium azide yields highly toxic hydrazoic acid under acidic conditions. Dilute azide compounds in running water before discarding to avoid accumulation of potentially explosive deposits in plumbing.
- 4. Source of all serum proteins is from USDA inspected abattoirs located in the United States.

### References

Crews CM, Alessandrini A, Erikson RL. The primary tructure of MEK, a protein kinase that phosphorylates the ERK gene product. *Science*. 1992; 258(5081):478-480.(Biology)

Downey GP, Butler JR, Tapper H, et al. Importance of MEK in neutrophil microbicidal responsiveness. *J Immunol.* 1998; 160(1):434-443.(Biology: Immunoprecipitation)

Hattori S, Fukuda M, Yamashita T, Nakamura S, Gotoh Y, Nishida E. Activation of mitogen-activated protein kinase and its activator by ras in intact cells and in a cell-free system. *J Biol Chem.* 1992; 267(28):20346-20351.(Biology)

Tworkowski KA, Salghetti SE, Tansey WP. Stable and unstable pools of Myc protein exist in human cells. *Oncogene*. 2002; 21(55):8515-8520.(Biology: Western blot)

Wu J, Harrison JK, Dent P, Lynch KR, Weber MJ, Sturgill TW. Identification and characterization of a new mammalian mitogen-activated protein kinase kinase, MKK2. *Mol Cell Biol.* 1993; 13(8):4539-4548.(Biology)

610235 Rev. 1 Page 2 of 2