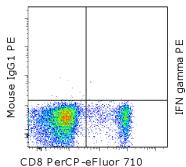
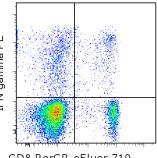
Anti-Human IFN gamma PE

Catalog Number: 12-7319

Also known as: Interferon gamma

RUO: For Research Use Only. Not for use in diagnostic procedures.





CD8 PerCP-eFluor 710

Intracellular staining of stimulated normal human peripheral blood cells with Anti-Human CD8a PerCP-eFluor® 710 (cat. 46-0087) and Mouse IgG1 K Isotype Control PE (cat. 12-4714) (left) or Anti-Human IFN gamma PE (right). Cells in the lymphocyte gate were used for analysis.

Product Information

Contents: Anti-Human IFN gamma PE

Catalog Number: 12-7319

Clone: 4S.B3

Concentration: ug size: 0.2 mg/mL; test

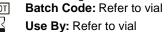
size: 5 uL (0.125 ug)/test

Host/Isotype: Mouse IgG1, kappa

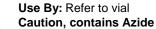


Formulation: aqueous buffer, 0.09% sodium azide, may contain carrier protein/stabilizer Temperature Limitation: Store at 2-8°C. Do not

freeze. Light sensitive material.







Description

The 4S.B3 monoclonal antibody reacts with interferon gamma (IFN gamma). The 4S.B3 antibody is a neutralizing antibody. Human IFN gamma is a 17 kDa factor produced by activated T and NK cells and is an anti-viral and antiparasitic cytokine. IFN-γ in synergy with other cytokines, such as TNF alpha, inhibits proliferation of normal and transformed cells. Immunomodulatory effects of IFN gamma are exerted on a wide range of cell types expressing the high affinity receptors for IFN gamma. Glycosylation of IFN gamma does not affect its biological activity.

Applications Reported

The 4S.B3 antibody has been reported for use in intracellular flow cytometric analysis.

Applications Tested

This 4S.B3 antibody is offered in 2 formats:

- µg size: has been tested by flow cytometric analysis of activated human cells. This can be used at less than or equal to 0.25 µg per test. A test is defined as the amount (µg) of antibody that will stain a cell sample in a final volume of 100 µL. Cell number should be determined empirically but can range from 10⁵ to 10⁸ cells/test. It is recommended that the antibody be carefully titrated for optimal performance in the assay of interest.
- test size: has been pre-titrated and tested by flow cytometric analysis of activated human cells. This can be used at test size: 5 µL (0.125 µg) per test.

References

Meager A, Parti S, Barwick S, Spragg J, O'Hagan K. Detection of hybridomas secreting monoclonal antibodies to human gamma interferon using a rapid screening technique and specificity of certain monoclonal antibodies to gamma interferon. J Interferon Res. 1984 Fall;4(4):619-25.

Related Products

00-8222 IC Fixation Buffer



An Affymetrix Company

Anti-Human IFN gamma PE Catalog Number: 12-7319

Also known as: Interferon gamma

RUO: For Research Use Only. Not for use in diagnostic procedures.

00-8333 Permeabilization Buffer (10X) 12-4714 Mouse IgG1 K Isotype Control PE (P3.6.2.8.1) 14-8319 Human IFN gamma Recombinant Protein 88-8823 Fixation & Permeabilization Buffers