

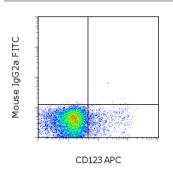
An Affymetrix Company


Anti-Human CD303a FITC

Catalog Number: 11-9818

Also known as: BDCA-2, CLEC4C

RUO: For Research Use Only. Not for use in diagnostic procedures.





Staining of normal human peripheral blood cells with Anti-Human CD123 APC (cat. 17-1239) and Mouse IgG2a K Isotype Control FITC (cat. 11-4724) (left) or Anti-Human CD303a FITC (right). Cells in the monocyte gate were used for analysis.

Product Information

Contents: Anti-Human CD303a FITC

REF

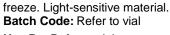
Catalog Number: 11-9818

Clone: 201A

Concentration: 5 uL (0.125 ug)/test Host/Isotype: Mouse IgG2a, kappa



Formulation: aqueous buffer, 0.09% sodium azide, may contain carrier protein/stabilizer **Temperature Limitation:** Store at 2-8°C. Do not





Use By: Refer to vial Contains sodium azide



This 201A monoclonal antibody reacts with human CD303a, which is also known as CLEC4C or Blood Dendritic Cell Antigen 2. This type II transmembrane protein is expressed almost exclusively on plasmacytoid dendritic cells, which secrete type I interferon during antiviral and antitumor responses. Studies have demonstrated that CD303a binds asialo-galactosyl-oligosaccharides on invading pathogens, resulting in the activation of signaling pathways that lead to CD303a internalization and downregulation of interferon production.

Applications Reported

This 201A antibody has been reported for use in flow cytometric analysis.

Applications Tested

This 201A antibody has been pre-titrated and tested by flow cytometric analysis of normal human peripheral blood. This can be used at $5 \mu L$ (0.125 ug) per test. A test is defined as the amount (ug) of antibody that will stain a cell sample in a final volume of 100 uL. Cell number should be determined empirically but can range from 10^5 to 10^8 cells/test.

References

Riboldi E, Daniele R, Parola C, Inforzato A, Arnold PL, Bosisio D, Fremont DH, Bastone A, Colonna M, Sozzani S. Human C-type lectin domain family 4, member C (CLEC4C/BDCA-2/CD303) is a receptor for asialo-galactosyloligosaccharides. J Biol Chem. 2011 Oct 14;286(41):35329-33.

Kassianos AJ, Jongbloed SL, Hart DN, Radford KJ. Isolation of human blood DC subtypes. Methods Mol Biol. 2010;595:45-54.

Related Products

00-4222 Flow Cytometry Staining Buffer 11-4724 Mouse IgG2a K Isotype Control FITC 17-1239 Anti-Human CD123 APC (6H6)



Anti-Human CD303a FITC

Catalog Number: 11-9818

Also known as: BDCA-2, CLEC4C RUO: For Research Use Only. Not for use in diagnostic procedures.